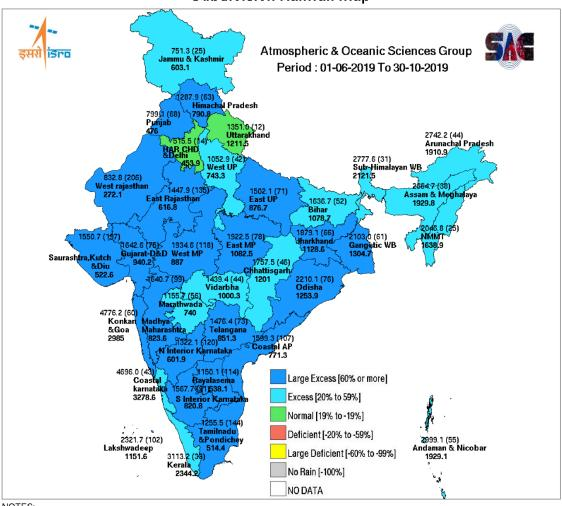
Seasonal Rainfall (01 June – 30 October 2019)

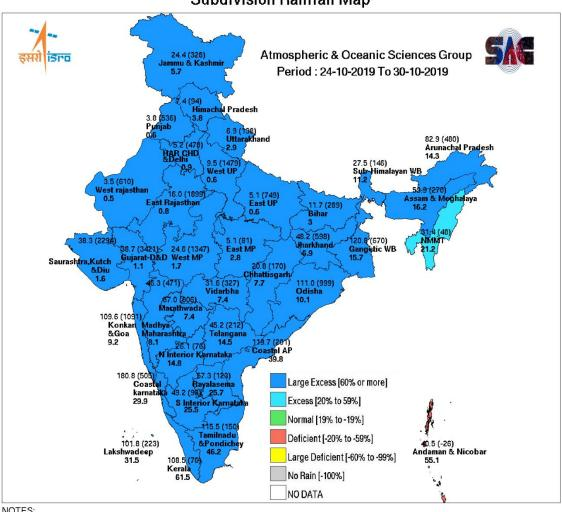
INSAT-3D IMC Merged Subdivision Rainfall Map



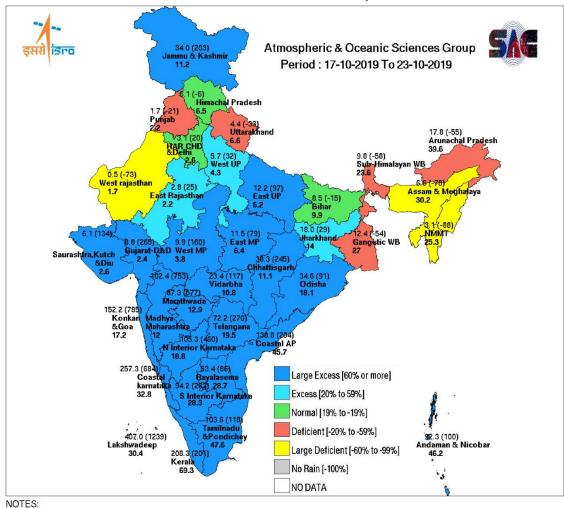
- (a) Small figures indicate retrieved rainfall (mm).
- (b) Bold figures indicate Normal rainfall (mm).
- (c) Percentage Departures of rainfall are shown in brackets.

Weekly Rainfall

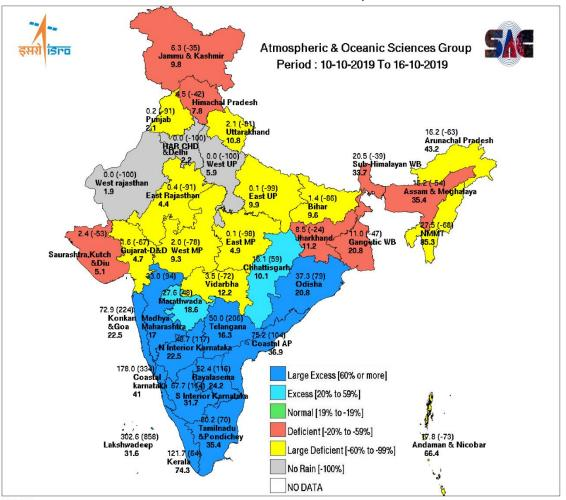
INSAT-3D IMC Merged Subdivision Rainfall Map



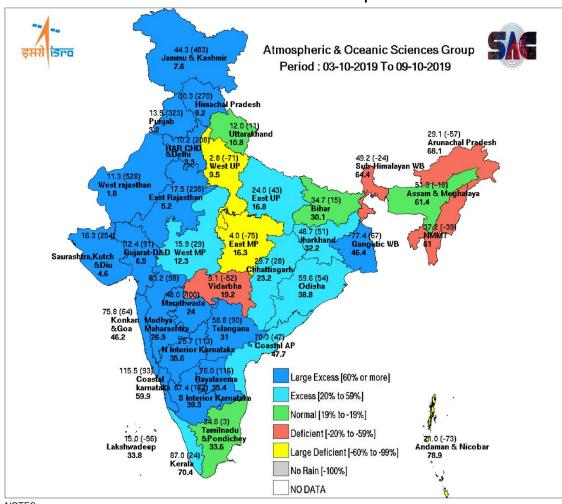
- (a) Small figures indicate retrieved rainfall (mm).
- (b) Bold figures indicate Normal rainfall (mm).
- (c) Percentage Departures of rainfall are shown in brackets.



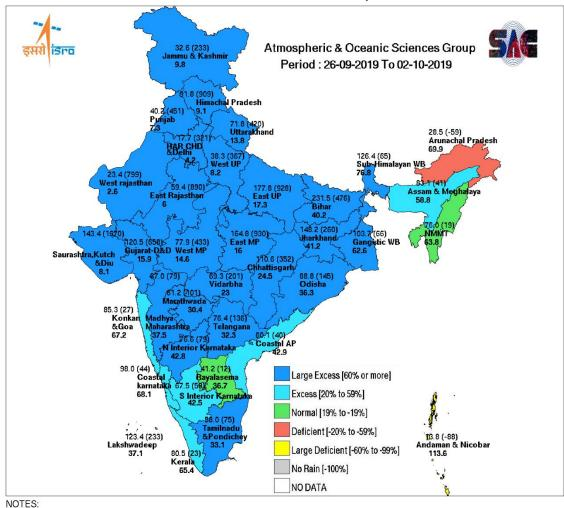
- (a) Small figures indicate retrieved rainfall (mm).
- (b) Bold figures indicate Normal rainfall (mm).
- (c) Percentage Departures of rainfall are shown in brackets.



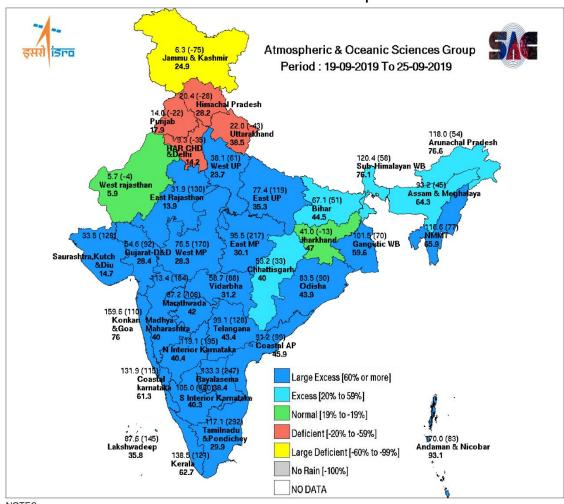
- (a) Small figures indicate retrieved rainfall (mm).
- (b) Bold figures indicate Normal rainfall (mm).
- (c) Percentage Departures of rainfall are shown in brackets.



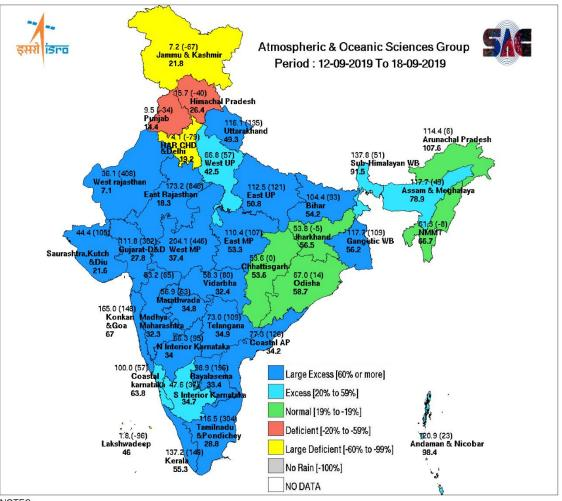
- (a) Small figures indicate retrieved rainfall (mm).
- (b) Bold figures indicate Normal rainfall (mm).
- (c) Percentage Departures of rainfall are shown in brackets.



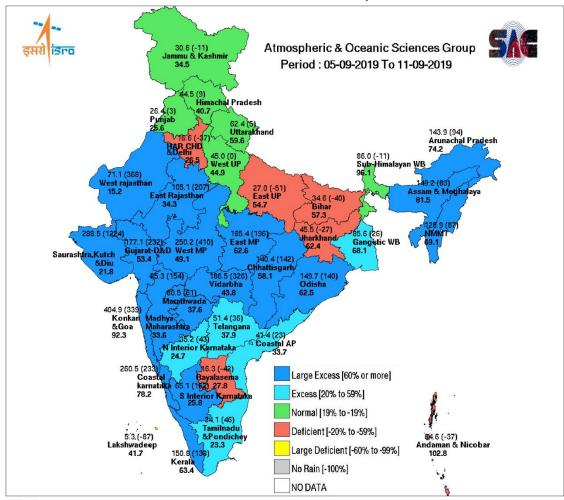
- (a) Small figures indicate retrieved rainfall (mm).
- (b) Bold figures indicate Normal rainfall (mm).
- (c) Percentage Departures of rainfall are shown in brackets.



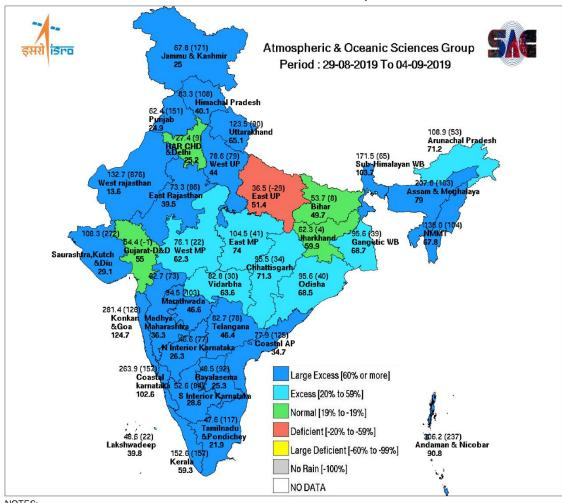
- (a) Small figures indicate retrieved rainfall (mm).
- (b) Bold figures indicate Normal rainfall (mm).
- (c) Percentage Departures of rainfall are shown in brackets.



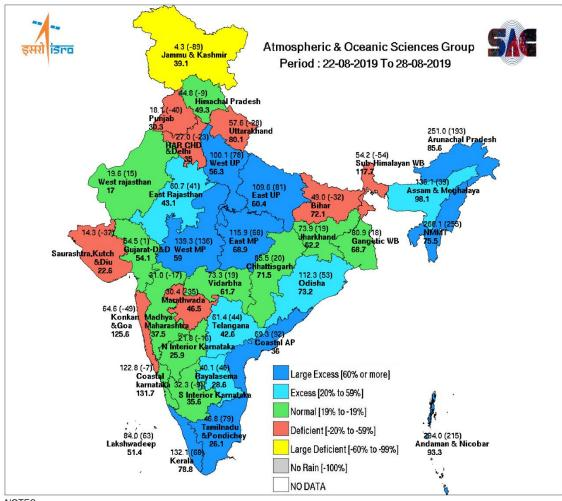
- (a) Small figures indicate retrieved rainfall (mm).
- (b) Bold figures indicate Normal rainfall (mm).
- (c) Percentage Departures of rainfall are shown in brackets.



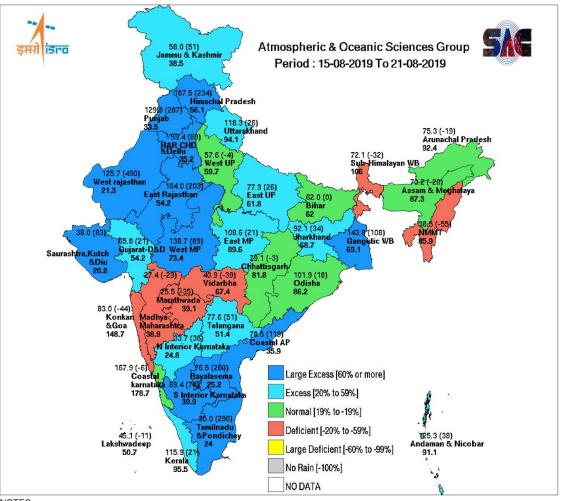
- (a) Small figures indicate retrieved rainfall (mm).
- (b) Bold figures indicate Normal rainfall (mm).
- (c) Percentage Departures of rainfall are shown in brackets.



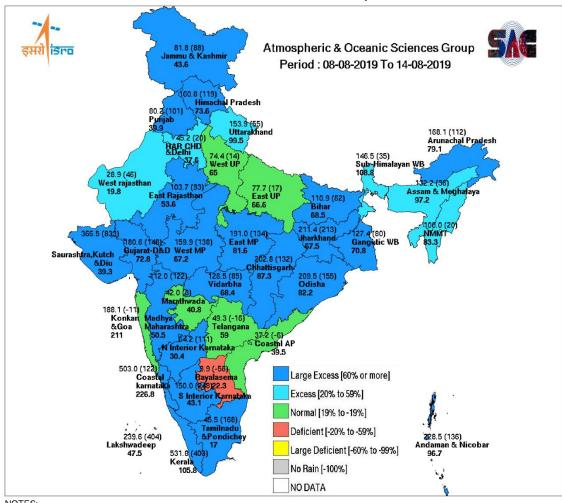
- (a) Small figures indicate retrieved rainfall (mm).
- (b) Bold figures indicate Normal rainfall (mm).
- (c) Percentage Departures of rainfall are shown in brackets.



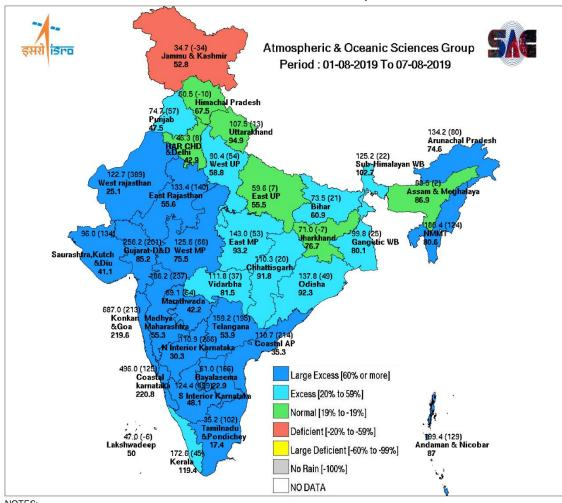
- (a) Small figures indicate retrieved rainfall (mm).
- (b) Bold figures indicate Normal rainfall (mm).
- (c) Percentage Departures of rainfall are shown in brackets.



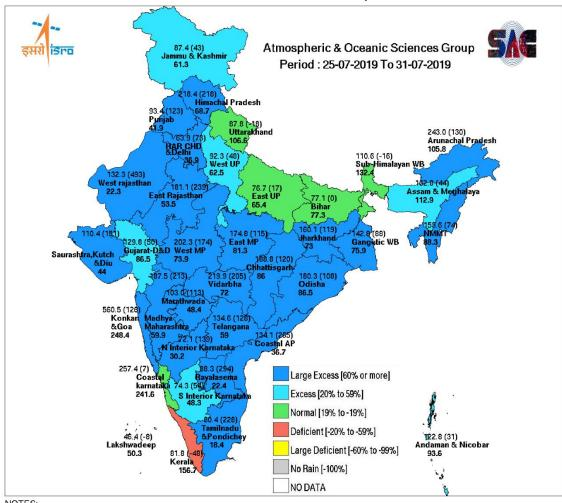
- (a) Small figures indicate retrieved rainfall (mm).
- (b) Bold figures indicate Normal rainfall (mm).
- (c) Percentage Departures of rainfall are shown in brackets.



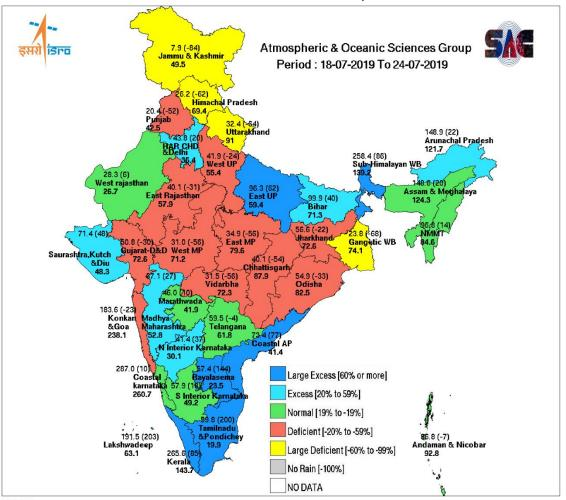
- (a) Small figures indicate retrieved rainfall (mm).
- (b) Bold figures indicate Normal rainfall (mm).
- (c) Percentage Departures of rainfall are shown in brackets.



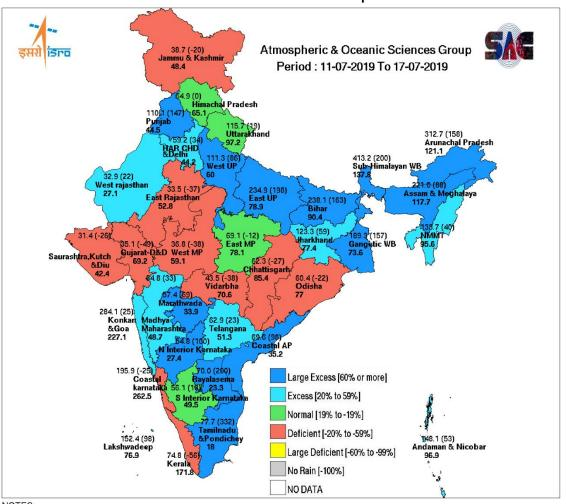
- (a) Small figures indicate retrieved rainfall (mm).
- (b) Bold figures indicate Normal rainfall (mm).
- (c) Percentage Departures of rainfall are shown in brackets.



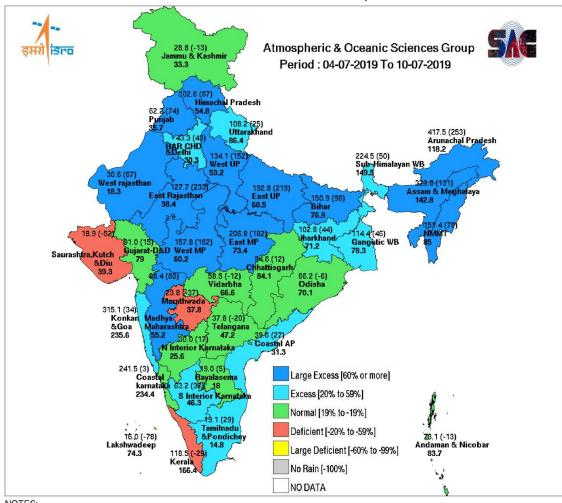
- (a) Small figures indicate retrieved rainfall (mm).
- (b) Bold figures indicate Normal rainfall (mm).
- (c) Percentage Departures of rainfall are shown in brackets.



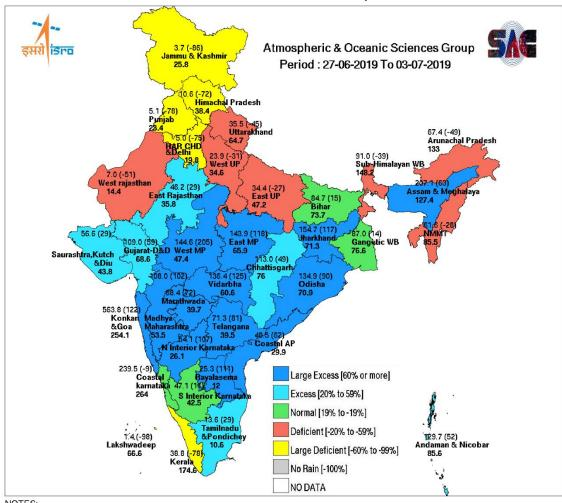
- (a) Small figures indicate retrieved rainfall (mm).
- (b) Bold figures indicate Normal rainfall (mm).
- (c) Percentage Departures of rainfall are shown in brackets.



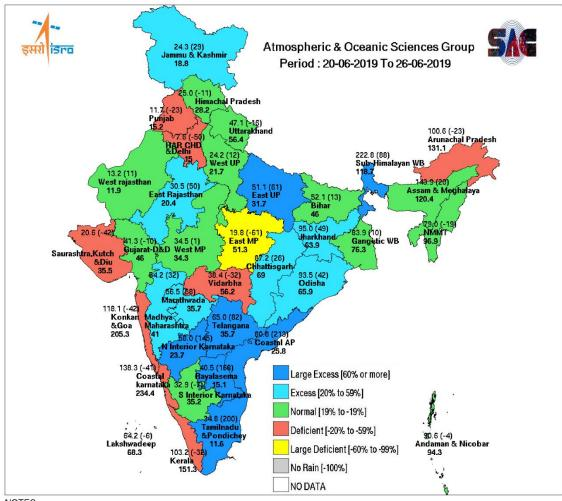
- (a) Small figures indicate retrieved rainfall (mm).
- (b) Bold figures indicate Normal rainfall (mm).
- (c) Percentage Departures of rainfall are shown in brackets.



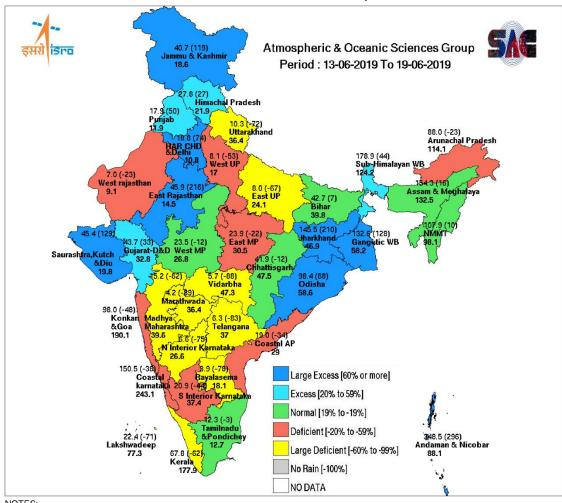
- (a) Small figures indicate retrieved rainfall (mm).
- (b) Bold figures indicate Normal rainfall (mm).
- (c) Percentage Departures of rainfall are shown in brackets.



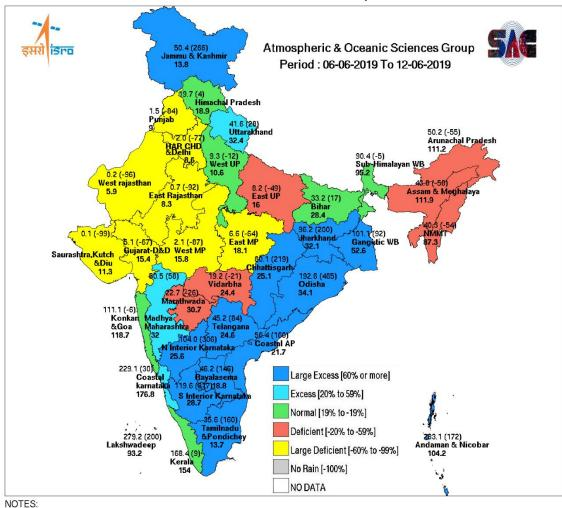
- (a) Small figures indicate retrieved rainfall (mm).
- (b) Bold figures indicate Normal rainfall (mm).
- (c) Percentage Departures of rainfall are shown in brackets.



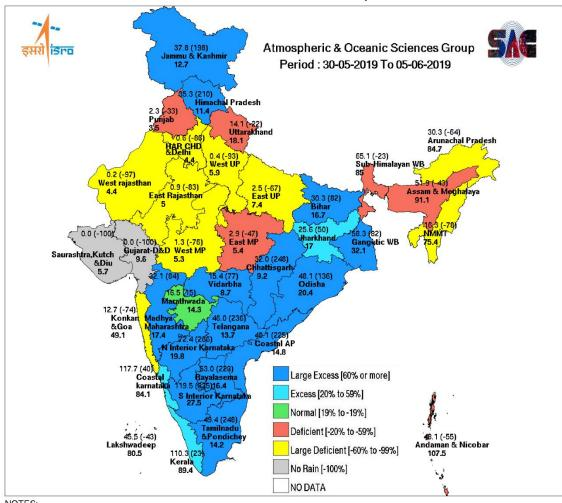
- (a) Small figures indicate retrieved rainfall (mm).
- (b) Bold figures indicate Normal rainfall (mm).
- (c) Percentage Departures of rainfall are shown in brackets.



- (a) Small figures indicate retrieved rainfall (mm).
- (b) Bold figures indicate Normal rainfall (mm).
- (c) Percentage Departures of rainfall are shown in brackets.



- (a) Small figures indicate retrieved rainfall (mm).
- (b) Bold figures indicate Normal rainfall (mm).
- (c) Percentage Departures of rainfall are shown in brackets.



- (a) Small figures indicate retrieved rainfall (mm).
- (b) Bold figures indicate Normal rainfall (mm).
- (c) Percentage Departures of rainfall are shown in brackets.